


Product Data

Split System Cooling

4TTX5018N1000A 4TTX5024N1000A 4TTX5030N1000A 4TTX5036N1000A 4TTX5042N1000A 4TTX5048N1000A 4TTX5060N1000A



Note: "Graphics in this document are for representation only. Actual model may differ in appearance."





Product Specifications

Model No. (a)	4TTX5018N1000A	4TTX5024N1000A	4TTX5030N1000A	4TTX5036N1000A		
POWER CONNS. – V/PH/HZ (b)	208/230/1/60	208/230/1/60	208/230/1/60	208/230/1/60		
MIN. BRCH. CIR. AMPACITY	12	13	17	18		
BR. CIR. PROT. RTG MAX. (AMPS)	20	20	25	30		
COMPRESSOR	CLIMATUFF® - SCROLL	CLIMATUFF® - SCROLL	CLIMATUFF® - SCROLL	CLIMATUFF® - SCROLL		
RL AMPS – LR AMPS	9 - 47.5	10.1 - 52	12.8 - 67.8	13.6 - 79		
Outdoor Fan FL AMPS	0.64	0.64	0.77	0.77		
Fan HP	1/8	1/8	1/8	1/8		
Fan Dia (inches)	23.02	23.02	23.02	24		
Coil	SPINE FIN™	SPINE FIN™	SPINE FIN™	SPINE FIN™		
Refrigerant R-410A	4 LBS., 15 OZ	4 LBS., 11 OZ	5 LBS., 8 OZ	6 LBS., 8 OZ		
LINE SIZE - IN. O.D. GAS (c)	3/4	3/4	3/4	7/8		
LINE SIZE - IN. O.D. LIQ.	3/8	3/8	3/8	3/8		
Charge Spec. Subcooling	8°F	8°F	8°F	8°F		
Dimensions H x W X D Crated (IN.)	37.9 x 30.1 x 33	37.9 x 30.1 x 33	45.9 x 30.1 x 33	47.6 x 35.1 x 38.7		
Weight - Shipping (lbs.)	200	201	231	255		
Weight – Net (lbs.)	172	173	195	221		
Optional Accessories:						
Anti-short Cycle Timer	TAYASCT501A	TAYASCT501A	TAYASCT501A	TAYASCT501A		
Evaporator Defrost Control	AY28X079	AY28X079	AY28X079	AY28X079		
Rubber Isolator Kit	BAYISLT101	BAYISLT101	BAYISLT101	BAYISLT101		
Extreme Condition Mount Kit	BAYECMT023	BAYECMT023	BAYECMT023	BAYECMT004		
Start Kit	BAYKSKT263	BAYKSKT263	BAYKSKT263	BAYKSKT263		
Crankcase Heater Kit	BAYCCHT302	BAYCCHT302	BAYCCHT302	BAYCCHT302		
Seacoast Kit	BAYSEAC001	BAYSEAC001	BAYSEAC001	BAYSEAC001		
Low Ambient Kit	nt Kit BAYLOAM103		BAYLOAM103	BAYLOAM103		
Service Valve Panel Cover	TAYSVPANL0032AA	TAYSVPANL0032AA	TAYSVPANL0044AA	TAYSVPANL0044AA		
Refrigerant Lineset (d)	1			·		

⁽a) Certified in accordance with the Unitary Air-conditioner equipment certification program which is based on AHRI standard 210/240.

⁽b) Calculated in accordance with N.E.C. Only use HACR circuit breakers or fuses.

⁽c) Standard line lengths – 60′, Standard lift – 60′ Suction and Liquid line. For Greater lengths and lifts refer to refrigerant piping software Pub#32–3312–0* (* denotes latest revision).

⁽d) 25, 30, 35 and 50 foot linesets available. For a complete listing of lineset options available from equipment or supply stores, refer to the Trane Residential and Light Commercial Product Handbook.



Product Specifications

Model No. (a)	4TTX5042N1000A	4TTX5048N1000A	4TTX5060N1000A		
POWER CONNS. – V/PH/HZ (b)	208/230/1/60	208/230/1/60	208/230/1/60		
MIN. BRCH. CIR. AMPACITY	21	24	28		
BR. CIR. PROT. RTG. – MAX. (AMPS)	35	40	50		
COMPRESSOR	CLIMATUFF® - SCROLL	CLIMATUFF® - SCROLL	CLIMATUFF® - SCROLL		
RL AMPS – LR AMPS	16.7 - 109	18.5 - 124	21.9 - 118.7		
Outdoor Fan FL AMPS	0.64	1.05	0.97		
Fan HP	1/8	1/5	1/5		
Fan Dia (inches)	27.5	27.5	27.5		
Coil	SPINE FIN™	SPINE FIN™	SPINE FIN™		
Refrigerant R-410A	8 LBS., 2 OZ	10 LBS., 3 OZ	9 LBS., 8 OZ		
LINE SIZE – IN. O.D. GAS (c)	7/8	7/8	1-1/8		
LINE SIZE – IN. O.D. LIQ.	3/8	3/8	3/8		
Charge Spec. Subcooling	8°F	8°F	10°F		
Dimensions H x W X D Crated (IN.)	55.6 x 35.1 x 38.7	55.6 x 35.1 x 38.7	55.6 x 35.1 x 38.7		
Weight – Shipping (lbs.)	327	331	321		
Weight – Net (lbs.)	277	281	286		
Optional Accessories:					
Anti-short Cycle Timer	TAYASCT501A	TAYASCT501A	TAYASCT501A		
Evaporator Defrost Control	AY28X079	AY28X079	AY28X079		
Rubber Isolator Kit	BAYISLT101	BAYISLT101	BAYISLT101		
Extreme Condition Mount Kit	BAYECMT004	BAYECMT004	BAYECMT004		
Start Kit	BAYKSKT263	BAYKSKT263	BAYKSKT263		
Crankcase Heater Kit	BAYCCHT301	BAYCCHT301	BAYCCHT301		
Seacoast Kit	BAYSEAC001	BAYSEAC001	BAYSEAC001		
Low Ambient Kit	BAYLOAM103	BAYLOAM103	BAYLOAM103		
Service Valve Panel Cover	TAYSVPANL0046AA	TAYSVPANL0046AA	TAYSVPANL0046AA		
Refrigerant Lineset (d)					

⁽a) Certified in accordance with the Unitary Air-conditioner equipment certification program which is based on AHRI standard 210/240.

 ⁽b) Calculated in accordance with N.E.C. Only use HACR circuit breakers or fuses.
 (c) Standard line lengths - 60', Standard lift - 60' Suction and Liquid line. For Greater lengths and lifts refer to refrigerant piping software Pub#32-3312-0*

^{(*} denotes latest revision).

(d) 25, 30, 35 and 50 foot linesets available. For a complete listing of lineset options available from equipment or supply stores, refer to the Trane Residential and Light Commercial Product Handbook.



Sound Power Level

Sound Power Level										
MODEL	A-Weighted Sound Power Level [dB(A)]	Full Octave Sound Power(dB)								
		63 Hz*	125 Hz	250 Hz	500 Hz	1000 Hz	2000 Hz	4000 Hz	8000 Hz	
4TTX5018N	73	79	69	67	70	70	64	59	53	
4TTX5024N	73	79	69	67	70	70	64	59	53	
4TTX5030N	73	79	69	67	70	70	64	59	53	
4TTX5036N	71	78	72	69	68	66	61	58	53	
4TTX5042N	72	81	75	71	70	68	63	58	53	
4TTX5048N	72	81	75	71	70	68	63	58	53	
4TTX5060N	71	81	75	71	70	68	63	58	53	

Note: Rated in accordance with AHRI Standard 270–2008 *For Reference Only.



Accessory Description and Usage

Anti-Short Cycle Timer — Solid state timing device that prevents compressor recycling until five (5) minutes have elapsed after satisfying call or power interruptions. Use in area with questionable power delivery, commercial applications, long lineset, etc.

Evaporation Defrost Control — SPST Temperature actuated switch that cycles the condenser off as indoor coil reaches freeze-up conditions. Used for low ambient cooling to 30°F with TXV.

Rubber Isolators — Five (5) large rubber donuts to isolate condensing unit from transmitting energy into mounting frame or pad. Use on any application where sound transmission needs to be minimized.

Hard Start Kit — Start capacitor and relay to assist compressor motor startup. Use in areas with marginal power supply, on long linesets, low ambient conditions, etc.

Extreme Condition Mount Kit — Bracket kits to securely mount condensing unit to a frame or pad without removing any panels. Use in areas with high winds, or on commercial roof tops, etc.

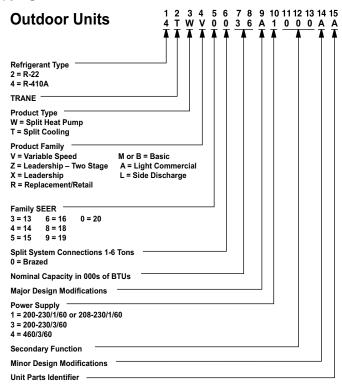
AHRI Standard Capacity Rating Conditions

AHRI Standard 210/240 Rating Conditions

- 1. Cooling 80°F DB, 67°F WB air entering indoor coil, 95°F DB air entering outdoor coil.
- High Temperature Heating 47°F DB, 43°F WB air entering outdoor coil, 70°F DB air entering indoor coil
- 3. Low Temperature Heating 17°F DB air entering indoor coil.
- 4. Rated indoor airflow for heating is the same as for cooling.

AHRI Standard 270 Rating Conditions — (Noise rating numbers are determiend with the unit in cooling operations.) Standard Noise Rating number is at 95°F outdoor air.

Model Nomenclature





Schematic Diagrams

Figure 1. 018N - 048N Models

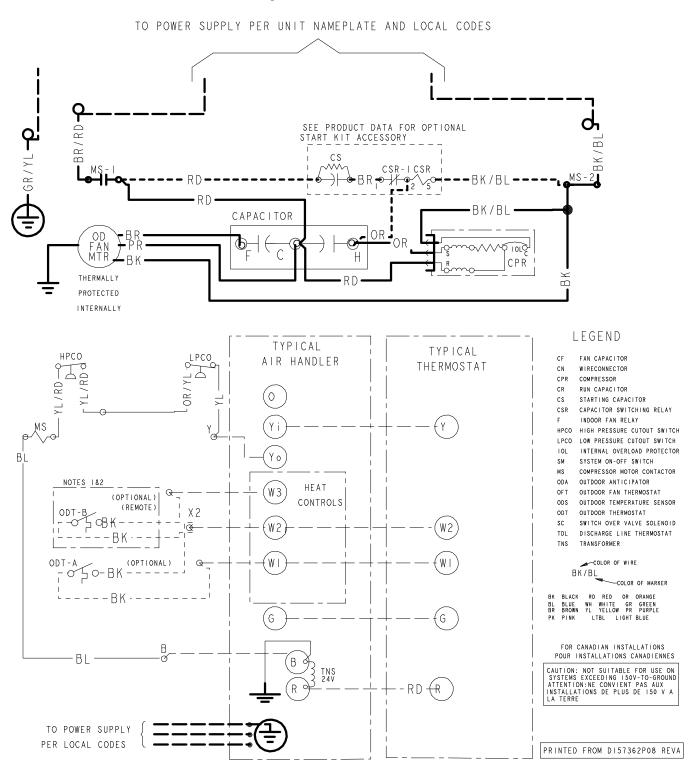
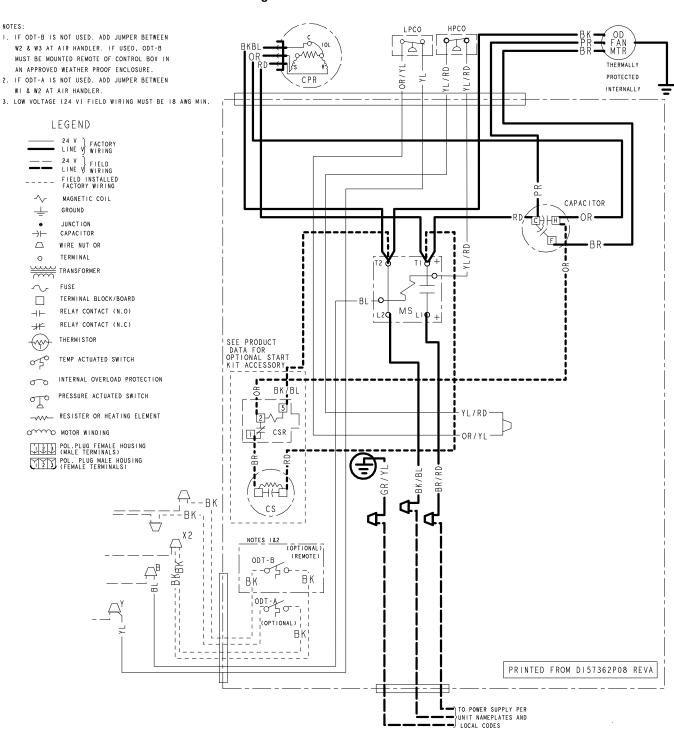


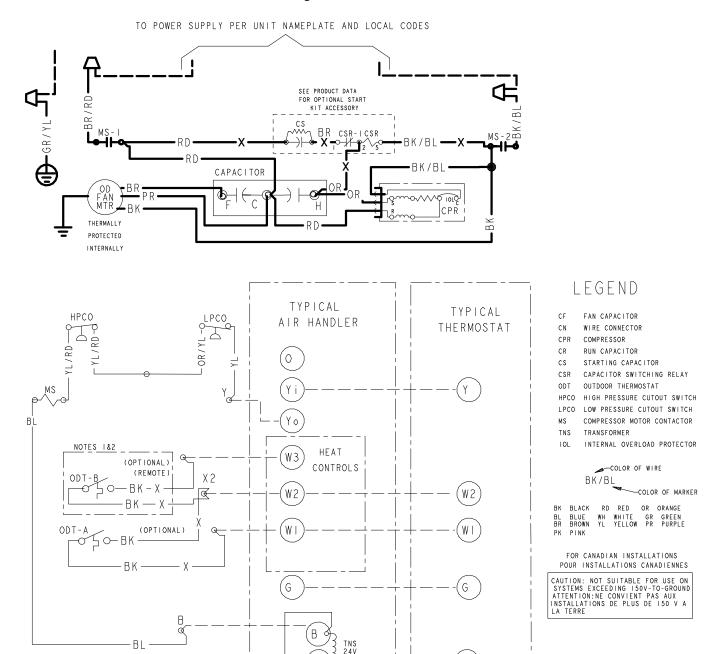


Figure 2. 018N - 048N Models



TO POWER SUPPLY
PER LOCAL CODES

Figure 3. 060N Models



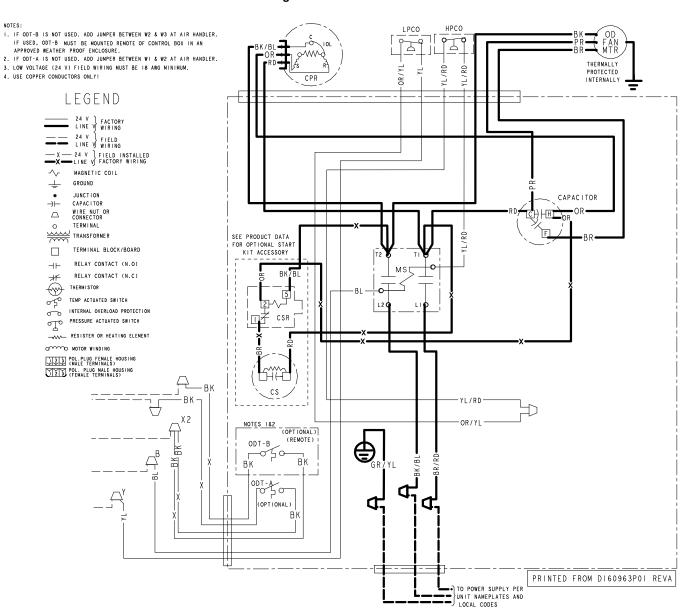
8 22-1971-1C-EN

RD

PRINTED FROM DI60963P01 REVA

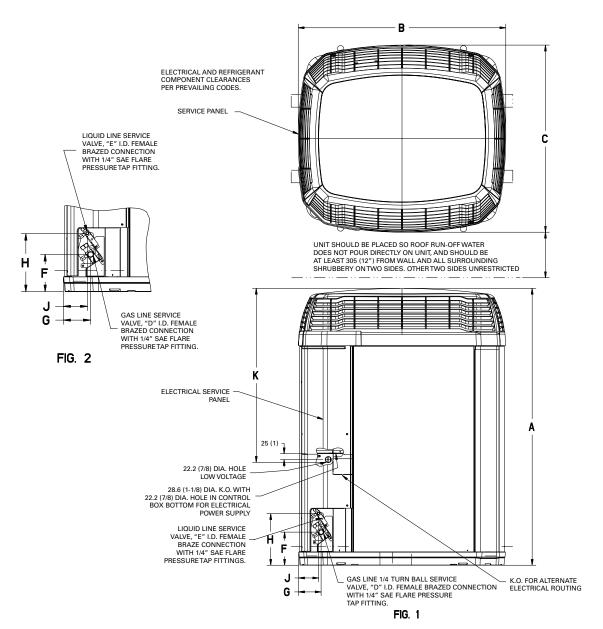
Schematic Diagrams

Figure 4. 060N Models





Outline Drawing



Model	Base	Α	В	С	D	E	F	G	Н	J	К
4TTX5018N	2	892.106 (35.14)	829 (32-5/8)	756 (29-3/4)	3/4	3/8	143 (5-5/8)	92 (3-5/8)	210 (8-1/4)	79 (3-1/8)	467.106 (18.39)
4TTX5024N	2	892.106 (35.14)	829 (32-5/8)	756 (29-3/4)	3/4	3/8	143 (5-5/8)	92 (3-5/8)	210 (8-1/4)	79 (3-1/8)	467.106 (18.39)
4TTX5030N	3	1077.106 (42.39)	829 (32-5/8)	756 (29-3/4)	3/4	3/8	143 (5-5/8)	92 (3-5/8)	210 (8-1/4)	79 (3-1/8)	467.106 (18.39)
4TTX5036N	4	1103.02 (43.435)	946 (37-1/4)	870 (34-1/4)	3/4	3/8	152 (6)	98 (3-7/8)	219 (8-5/8)	86 (3-3/8)	668.024 (26.31)
4TTX5042N	4	1307.024 (51.435)	946 (37-1/4)	870 (34-1/4)	7/8	3/8	152 (6)	98 (3-7/8)	219 (8-5/8)	86 (3-3/8)	668.024 (26.31)
4TTX5048N	4	1307.024 (51.435)	946 (37-1/4)	870 (34-1/4)	7/8	3/8	152 (6)	98 (3-7/8)	219 (8-5/8)	86 (3-3/8)	668.024 (26.31)
4TTX5060N	4	1307.024 (51.435)	946 (37-1/4)	870 (34-1/4)	7/8	3/8	152 (6)	98 (3-7/8)	219 (8-5/8)	86 (3-3/8)	668.024 (26.31)



Mechanical Specification Options

General

The outdoor condensing units are factory charged with the system charge required for the outdoor condensing unit, ten (10) feet of tested connecting line, and the smallest rated indoor evaporative coil match. This unit is designed to operate at outdoor ambient temperatures as high as 115°F. Cooling capacities are matched with a wide selection of air handlers and furnace coils that are AHRI certified. The unit is certified to UL 1995. Exterior is designed for outdoor application.

Casing

Unit casing is constructed of heavy gauge, galvanized steel and painted with a weather-resistant powder paint finish. The corner panels are prepainted. All panels are subjected to our 1,000 hour salt spray test.

Refrigerant Controls

Refrigeration system controls include condenser fan, compressor contactor and low and high pressure switches. A factory supplied, field installed liquid line drier is standard.

Compressor

The compressor features internal over temperature and pressure protection. Other features include: Centrifugal oil pump and low vibration and noise.

Condenser Coil

The outdoor coil provides low airflow resistance and efficient heat transfer. The coil is protected on all four sides by louvered panels.

Low Ambient Cooling

As manufactured, this system has a cooling capacity to 55°F. The addition of an evaporator defrost control permits operation to 40°F. The addition of an evaporator defrost control with TXV permits low ambient cooling to 30°F.

The addition of the BAYLOAM107A low ambient kit permits ambient cooling to 20°F.

Thermostats – Cooling only and heat/cooling (manual and automatic change over). Sub-base to match thermostat and locking thermostat cover.



Trane - by Trane Technologies (NYSE: TT), a global innovator - creates comfortable, energy efficient indoor environments for commercial and residential applications. For more information, please visit trane. com or tranetechnologies.com.





The AHRI Certified mark indicates Trane U.S. Inc. participation in the AHRI Certification program. For verification of individual certified products, go to ahridirectory. org.

Trane has a policy of continuous data improvement and it reserves the right to change design and specifications without notice. We are committed to using environmentally conscious print practices.